Computer Science


Pointers

Pointers in C language

- Definition
- Pointers operators: «*» and «&»
- Declaration and initialization
- Operations with pointers
 - Assignment operations
 - Pointer arithmetic
- Pointers types
 - Generic
 - O Null
 - Constant
- Arrays and pointers
 - Pointer to array
 - Arrays of pointers
- Pointer to pointer
- Pointers to structures and unions

Pointer definition (I)

- A **pointer** is a *variable* that contains the *memory address* of another *variable*
 - Olt is an *indirection*: the variable can be accessed *indirectly*
 - OIt is said that a pointer *points* to the variable
 - Example:
 - Pointer a points to variable b



Pointer definition (II)

Pointers are a very important tool in C language
 They provide fast and efficient access to arrays

- They facilitate working with linked lists
- O They facilitate information exchange between functions
- They are essential to
 - Assign memory dynamically
 - Manage files
- Pointers must be used with a lot of care to avoid making serious mistakes very difficult to find

Pointers operators: «*» and «&»

The address operator « &» returns the memory address of its operand

○ It can just be applied to variables and array elements

punt = &var;

 The indirection operator «*» applied to a pointer accesses the value of the variable the pointer points to
 It can be used as any other variable without limitations

*punt = 7.98

- Both operators «*» and «&»
 - Are associated from left to right
 - Have higher precedence than arithmetic/logic operations

Pointers declaration and initialization (I)

The declaration of a pointer variable assigns the necessary memory to store an address

datatype *pointername;

Odatatype is the type of the variable to which the pointer points

Opointername is the label of the memory position that stores the variable address

*pointername refers to the value of that variable

O The declaration does not reserve any memory for the variable

 The memory size required to store an address is always the same, independently of the data type contained in the address

Pointers declaration and initialization (II)

To initialize a pointer is to make it point to a valid variable

Variable must exist prior to pointer initialization
 This does not mean that the variable must contain valid data

float *punt;	<pre>/* Pointer declaration */</pre>
float var;	/* Variable declaration. They must be of the same type*/
punt = &var	/* Pointer initialization. var still without valid data*/
punt = 7.98;	<pre>/ Variable initialization Equivalent to var = 7.98; */</pre>

Operations with pointers (I)

- Just operations that can be made with addresses:
 - Assignment operations
 - Arithmetic: addition, subtraction, increment and decrement
- Assignment operations
 - O Pointer to pointer:
 - Both will point to the same address
 - Both must be of the same type

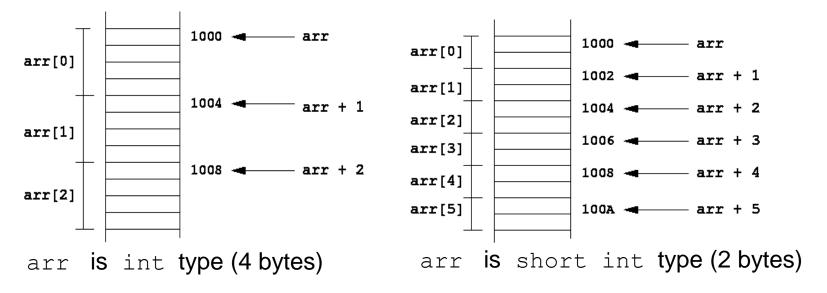
int data, *punt1, *punt2; /* Declarations */
punt1 = &data; /* punt1 initialization */
punt2 = punt1; /* punt2 points to data*/

Operations with pointers (II)

Arithmetic operations: Let arr be a pointer and n an integer
 Addition, Subtraction, Increment/Decrement

arr+n, arr-n, arr++, arr--

 Pointer arithmetics just considers addresses (pointer arithmetic != ordinary arithmetic)



Pointer types

Generic pointer does not point to any data type yet

void *pointername;

It is declared generic and later can point to any kind of data

• **Null pointer** points to address NULL (= 0)

datatype *pointername = NULL;

NULL is a constant defined in stdio.h
It is used because address 0 is not valid

• **Constant pointer** always points to the same address

datatype *const pointername;

• The content of the address do may change though

Arrays and pointers (I)

Every thing that can be done with arrays can also be done with pointers

Pointer versions are generally faster and more used

- The array identifier is a pointer to its first element
- To access element M in an array of N elements, 0≤M<N
 With arrays

```
elementM = arrayname[M];
```

O With pointer

```
elementM = *(arrayname+M);
```

Since the name of an array is a synonym of the location of the initial element

Arrays and pointers (II)

A pointer to an array of characters points to the first element

It can be initialized in declaration

```
char *pointername = "string";
```

pointername contains the address of the first character
 string is a string of characters ending with `\0'

 Functions receive a string as a pointer to the first element of the string (pass by reference)

© Autores

```
char *message = "Reading error";
puts(message);
```

Arrays and pointers (III)

An array of pointers is declared as

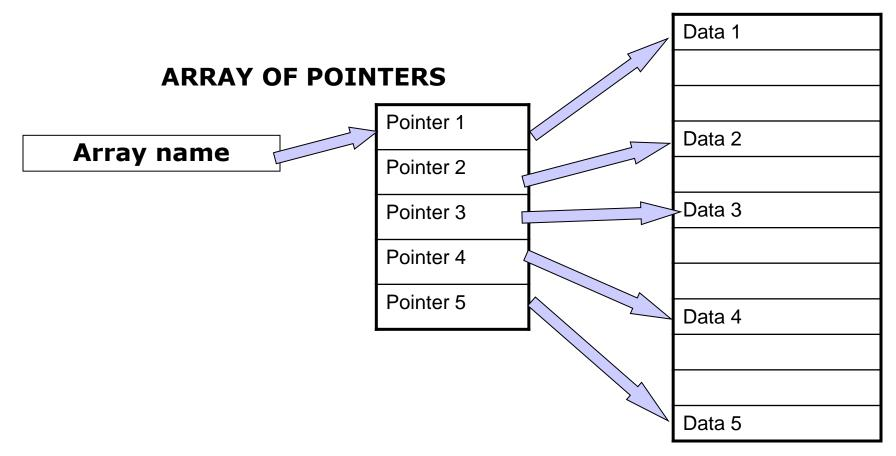
datatype *arrayname[size];

- Its elements are addresses where datatype elements are contained
 - All elements must be initialized pointing them to a valid data

 An array of pointers to character is similar to a array of strings

Arrays and pointers (IV)

Data in memory



Arrays and pointers (V)

Examples: 2D array of characters

char mssg[3][80] ={"Initial", "Central", "Last"};
puts(mssg[1]); /* "Initial" to screen */

O Array of pointers to character

```
char *mssg [3]; /* Array of 3 pointers to char */
mssg[0]= "Initial"; /* Initialization*/
mssg[1]= "Central";
mssg[2]= "Last";
puts(mssg[1]);
```

© Autores

Pointer to pointer

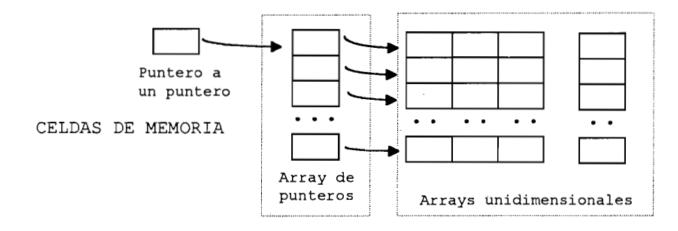
• A **pointer to pointer** is a double indirection:

datype **pointername;

• pointername contains the address of *pointername whose contains the address of **pointername

Particularly important in dynamical memory allocation of multidimensional arrays (unit 4.10)

●Element matrix[i][j] of 2D-array can be accessed *(*(matriz+i)+j)



ARRAY BIDIMENSIONAL CREADO MEDIANTE ASIGNACIÓN DINÁMICA DE MEMORIA

Pointers to structures and unions

Pointer to structure/union declaration (unit 4.9)

struct structuretypename *pointername; union uniontypename *pointername; OThe types must be previously defined

To access one members using pointers

Ousual notation: *pointername.membername

○With «->» operator: pointername -> membername